PD 600/600B DPI with RS-485 P-NET Interface

PD Series 600





PD 600/600B DPI is used to provide local programmable intelligence and set as a gateway between the standard P-NET system (RS-485) and the local cluster via Light-Link P-NET. The PD 600/600B is included in the Series 600 modules and features:

- Real time clock with battery backup
- Up to 480 kB RAM memory with battery backup for user data
- Up to 1 MB in circuit programmable FLASH memory for user program
- Up to 2 MB in circuit programmable FLASH memory for user data
- Built-in replaceable lithium battery
- LED state indicators
- Low power consumption
- Process-Pascal programmable
- Automatic checksum control of program memory after each reset



Introduction

The PD 600 series of Distributed Process Intelligence units - DPIs - has been developed as the 3rd generation of P-NET fieldbus programmable master devices, for use as distributed computing elements within highly complex as well as simple process control systems. The PD 600 series is part of a new family of standard process control devices, which can be mounted on a DIN rail.

When mounted, communication is automatically enabled through the Light-Link interface. Power is applied to all devices on the same rail by a common power bar. These facilities make mounting, connection, replacement and addition of devices very quick and easy.

Communication Interface

Channel 1 is a standard P-NET RS-485 communication channel for communicating with other P-NET devices outside the cluster, i.e. the rest of the system.

Channel 2 is a P-NET Light-Link communication channel intended for communicating with other locally mounted P-NET devices using the optical Light-Link interface.

Programming

The PD 600/600B DPI is programmed in Process-Pascal, which is an extension of standard Pascal, allowing easy declaration and utilisation of P-NET variables and objects. Programs are developed and compiled on a standard PC, then downloaded directly via a P-NET interface. Program code can be downloaded to FLASH memory.

The PD 600 DPI series devices have the channels shown in the following table.

Channel				
No.	Name	Description		
0	Service	Service channel		
1	RS485Port	Communication channel, RS-485, P-NET mode or data mode		
2	LightPort	Communication channel, Light-Link, P-NET mode or data mode		
5	OpSysCh	Program channel for operating system		
6	PPProgCh	Program channel for Process-Pascal		

Memory

The PD 600 DPI series is available with 4 different memory versions: Small, Medium, Medium+ and Large. The amount and type of memory for each version is shown in the table.

Туре	RAM *)	Program Flash	Data Flash
PD 600/600B S	64 Kbytes	64 Kbytes	128 KBytes
PD 600/600B M	480 Kbytes	512 Kbytes	1024 Mbytes
PD 600/600B M+	992 KBytes	512 KBytes	1024 KBytes
PD 600/600B L	480 Kbytes	1024 Mbytes	2048 Mbytes

^{*) 2}Kbytes of RAM reserved for system variables.

A PD 600 DPI series device is equipped with 2 different memory types, with different characteristics. These memory types are described in the following.

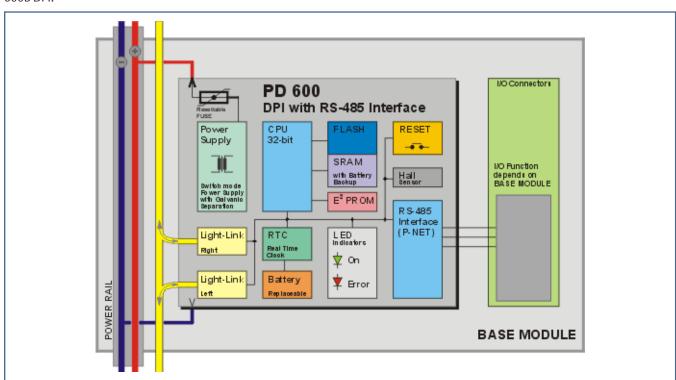
The RAM memory is battery backed, and is used for static and temporary local and global Process-Pascal variables and the Process-Pascal stack. Data in RAM is preserved after a power failure, but not after a master reset of the device.

The FLASH memory can be reprogrammed 100 000 times.

The Program FLASH memory is used for Process-Pascal programs. The Data FLASH memory is used for static, global Process-Pascal variables, which are not changed very often. The FLASH memory is organized into 2 Kbytes blocks. Storing in FLASH memory will take minimum 0.5 ms pr. word. Data in FLASH is preserved, even after applying a master reset to the device. Refer to UserFLASH for further information on how to use FLASH memory for Process-Pascal variables.

Block Schematic

The following figure provides a block diagram showing the internal structure of a PD 600 DPI. This figure also covers the PD 600B DPI.

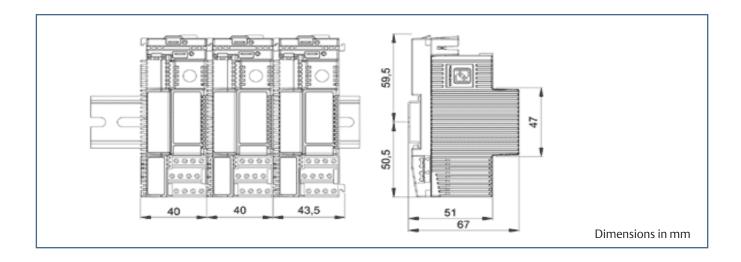


LED Indicators

A PD 600 DPI series device is equipped with 2 LED indicators, "Error" (red) and "On" (green). The state of the device is indicated by the LEDs, according to the scheme shown in the table.

Meaning	Error (Red)	On (Green)
No power	OFF	OFF
Error, not running	ON	OFF
Process-Pascal not running	OFF	Flash, 2 Hz
Process-Pascal running	OFF	ON
Power supply voltage too low	Flash, 0.5 Hz	OFF
Error, Process-Pascal not running	ON	Flash. 2 Hz
Error, Process-Pascal running	ON	ON

Power supply voltage too low occurs when MaxPowerdownTime is <> 0, and the power supply voltage is below approximate18 V.



Battery Backup

A PD 600 DPI series device is equipped with a replaceable lithium battery for real time clock and RAM backup. The battery is not rechargeable. If the device is constantly powered, the lifetime of the battery is approximate 7 years. If the device is constantly un-powered, the lifetime of the battery is approximate 3 years.

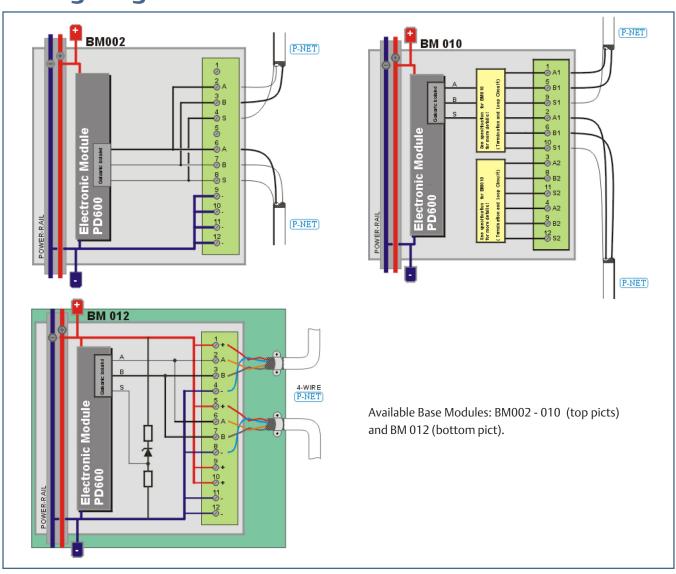
Real Time Clock

The devices are equipped with a real time clock circuit with battery backup. Maximum deviation is approximate 3 minutes per month over the full temperature range, and approximate 1 minute per month at 25 $^{\circ}$ C. The same circuit is used for the Process-Pascal timer system, ensuring that the real time clock and the Process-Pascal timers are synchronized.

Technical Specifications

Weight	140 grams approx.		
Power supply	18 to 32 VDC		
Ripple	max. 5%		
Power consumption @ 24VDC			
Operating	max. 50 mA		
Current at power up	max. 100 mA		
Operation Temperature	−25 °C to + 70 °C		
Storage temperature	−40 °C to + 85 °C		
Interface	RS-485, Light Link		
Replaceable battery	Panasonic BR 1632		

Wiring Diagram



Maritime Approvals

Meets the requirements of all the major international marine classification societies.

For more information see PDS for the PD Series 600 Introduction.

About Emerson's Marine Solutions

Emerson is a world-leading provider of marine solutions with engineering excellence, decades of industry experience and global presence supporting any ship anywhere. All marine systems and solutions are designed especially for the harsh marine environments, engineered and manufactured in-house by our skilled teams of marine engineers. Emerson is well-known in the industry and has more than 50 years' experience with a large installed base and covers well-known marine brands such as Rosemount, Micro Motion and Damcos. Supporting marine customers from a global network of sales and service hubs along the maritime highway.

To learn more about Emerson's marine solutions, visit **Emerson.com/marine**

To contact Emerson's marine experts, visit **Emerson.com/marinecontacts**

The Emerson logo is trademark and service mark of Emerson Electric Co. The Rosemount , MicroMotion and Damcos logotypes are registered trademarks of one of the Emerson family of companies. All other marks are the property of their respective owners.

©September 2021 Emerson. All rights reserved.

