TGS 2610 - for the detection of LP Gas

Features:

* Low power consumption

FIGARO

- * High sensitivity to LP and its component gases (e.g. propane and butane)
- * Long life and low cost
- * Uses simple electrical circuit

Applications:

- * Residential LP leak detectors and alarms
- * Portable LP detectors
- * LP gas and vapor detection

TGS2610 is a semiconductor type gas sensor which combines very high sensitivity to LP gas with low power consumption and long life. Due to miniaturization of its sensing chip, TGS2610 requires a heater current of only 56mA and the device is housed in a standard TO-5 package.

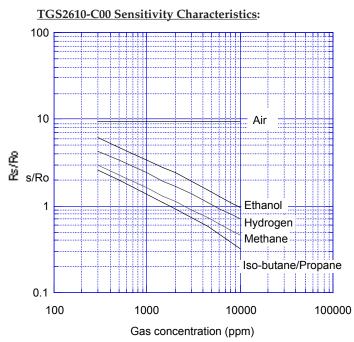
The TGS2610 is available in two different models which have different external housings but identical sensitivity to LP gas. Both models are able to satisfy the requirements of performance standards such as UL1484 and EN50194.

TGS2610-C00 possesses small size and quick gas response, making it suitable for gas leakage checkers.

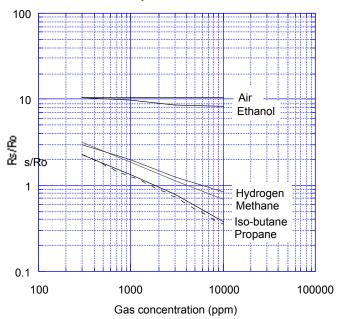
TGS2610-D00 uses filter material in its housing which eliminates the influence of interference gases such as alcohol, resulting in highly selective response to LP gas. This feature makes the sensor ideal for residential gas leakage detectors which require durability and resistance against interference gas.

The figure below represents typical sensitivity characteristics, all data having been gathered at standard test conditions (see reverse side of this sheet). The Y-axis is indicated as sensor resistance ratio (Rs/Ro) which is defined as follows: Rs = Sensor resistance in displayed gases at various concentrations

Rs = Sensor resistance in displayed gases at various cor Ro = Sensor resistance in 1800ppm of iso-butane



TGS2610-D00 Sensitivity Characteristics:



IMPORTANT NOTE: OPERATING CONDITIONS IN WHICH FIGARO SENSORS ARE USED WILL VARY WITH EACH CUSTOMER'S SPECIFIC APPLICATIONS. FIGARO STRONGLY RECOMMENDS CONSULTING OUR TECHNICAL STAFF BEFORE DEPLOYING FIGARO SENSORS IN YOUR APPLICATION AND, IN PARTICULAR, WHEN CUSTOMER'S TARGET GASES ARE NOT LISTED HEREIN. FIGARO CANNOT ASSUME ANY RESPONSIBILITY FOR ANY USE OF ITS SENSORS IN A PRODUCT OR APPLICATION FOR WHICH SENSOR HAS NOT BEEN SPECIFICALLY TESTED BY FIGARO.

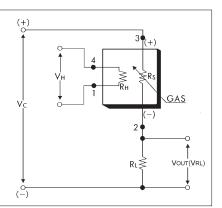


UNITRONIC AG Mündelheimer Weg 9 40472 Düsseldorf Telefon 0211 / 95 110 Telefax 0211 / 95 11 111 info@unitronic.de

PART OF LAGERCRANTZ GROUP _agercrant Group

Basic Measuring Circuit:

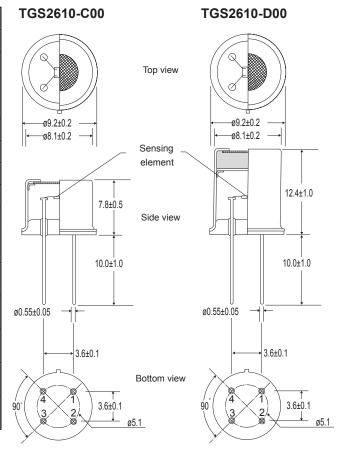
The sensor requires two voltage inputs: heater voltage (V_H) and circuit voltage (V_C). The heater voltage (V_H) is applied to the integrated heater in order to maintain the sensing element at a specific temperature which is optimal for sensing. Circuit voltage (V_C) is applied to allow measurement of voltage (V_{OUT}) across a load resistor (R_L) which is connected in series with the sensor. A common power supply circuit can be used for both Vc and V_H to fulfill the sensor's electrical requirements. The value of the load resistor (R_L) should be chosen to optimize the alarm threshold value, keeping power dissipation (Ps) of the semiconductor below a limit of 15mW. Power dissipation (Ps) will be highest when the value of Rs is equal to R_L on exposure to gas.



Specifications:

Model number			TGS2610	
Sensing principle			MOS type	
Standard package			TO-5 metal can	
Target gases			Butane, LP gas	
Typical detection range			500 ~ 10,000ppm	
Standard circuit conditions	Heater voltage	Vн	5.0±0.2V AC/DC	
	Circuit voltage	Vc	5.0±0.2V DC	Ps≤15mW
	Load resistance	RL	variable	0.45kΩ min.
Electrical characteristics under standard test conditions	Heater resistance	Rн	approx 59Ω at room temp.	
	Heater current	Ін	56±5mA	
	Heater power consumption	Рн	280mW	Vн=5.0V DC
	Sensor resistance	Rs	1.0~10.0kΩ in 1800ppm iso-butane	
	Sensitivity (change ratio of Rs)		0.45~0.62 in iso-butane	Rs (3000ppm) Rs (1000ppm)
Standard test conditions	Test gas conditions		iso-butane in air at 20±2°C, 65±5%RH	
	Circuit conditions		Vc = 5.0±0.01V DC VH = 5.0±0.05V DC	
	Conditioning period before test		7 days	

Structure and Dimensions:



u/m:mm

Pin connection:

- 1: Heater
- 2: Sensor electrode (-)
- 3: Sensor electrode (+)
- 4: Heater

FIGARO ENGINEERING INC. 1-5-11 Senba-nishi Mino, Osaka 562 JAPAN Phone: (81)-727-28-2561 Fax: (81)-727-28-0467 email: figaro@figaro.co.jp

The value of power dissipation (Ps) can be calculated by utilizing the following formula:

$$P_{S} = \frac{(V_{C} - V_{RL})^{2}}{R_{S}}$$

Sensor resistance (Rs) is calculated with a measured value of Vout(VRL) by using the following formula:

$$Rs = \left(\frac{Vc}{VRL} - 1\right) x Ru$$

All sensor characteristics shown in this brochure represent typical characteristics. Actual characteristics vary from sensor to sensor. The only characteristics warranted are those in the Specification table above.

REV: 11/13

Contact:

UNITRONIC AG Mündelheimer Weg 9 40472 Düsseldorf

Telefon 0211 / 95 110 Telefax 0211 / 95 11 111 info@unitronic.de

